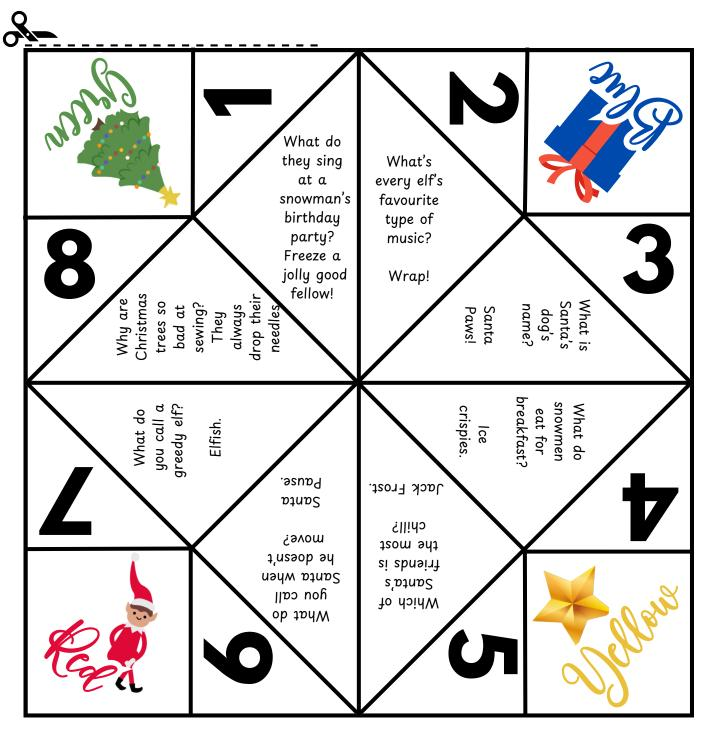

elt on the shelt fortune teller

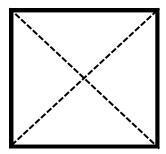


elk on the shelk bortune teller



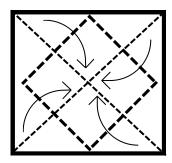
instructions

1



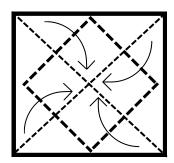
With pictures face down, fold on both diagonal lines. Unfold.

4



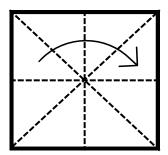
Once again, fold all corners to the centre.

2



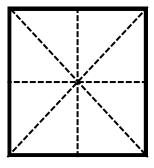
Fold all four corners to the centre.

5



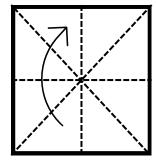
Fold paper in half and unfold.

3



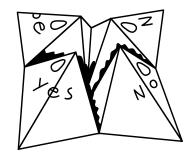
Turn paper over.

6



Fold in half from top to bottom. Do not unfold.

7



Slide thumbs and forefingers under the squares and move the fortune teller back and forth to play.